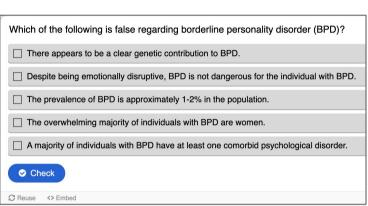
* TAPESTRY TOOL

Bita Jokar, Jennifer Kwok, Aidin Niavarani, Steven J. Barnes

A **nonlinear** multimodal platform designed by students, staff, and faculty at UBC. Concepts are presented as **nodes**, which connect to form a **tapestry**, allowing users to **integrate concepts**, presented within one space.



Sample H5P Interactive Virtual Tour (360), created by Dr. Matthew Mitchell for LFS 250



Self-check question on personality disorders



Intercultural Understanding module video created by Simon Lolliot and Linnea Ritland



Videnc



Text



HSP Interactive Widgets



External Link



WordPress Posts

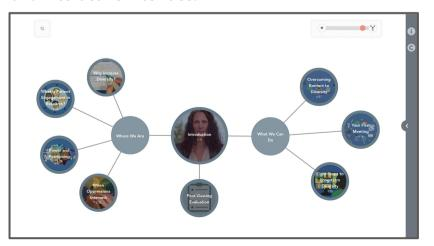


Accordions

Use-Cases

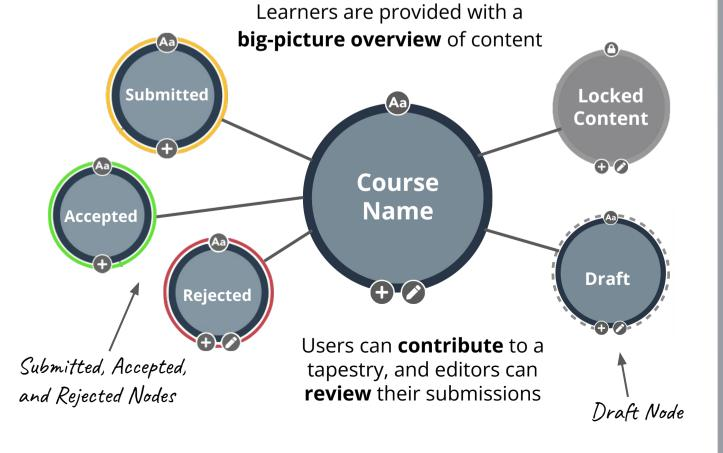


Sample image from the TYDE project's tapestry, which implemented Tapestry Tool within their highly customized and interactive interface.



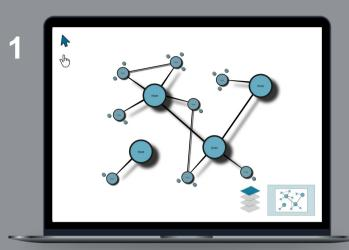
Sample image from the Primer BC SUPPORT Unit tapestry.

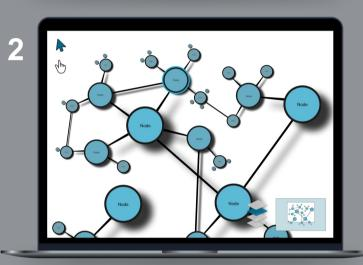
Content Types



Future Directions: Tapestry Tool 3.0

A future iteration of the Tapestry Tool with dynamic **zooming** features





Tapestry 3.0 is funded by a donation from Microsoft U



Learn More

Website: https://tapestry-tool.com/

Acknowledgements

Melanie Butt, Narendra Syahrasyad, and Rachelle Hole, Erin Michalak

We gratefully acknowledge the financial support for this project provided by UBC Vancouver students via the Teaching and Learning Enhancement Fund.

